

## IM-240APE-32

### Cuber, Modular

Production Capacity (kg/24h) approx. (AT 10°C, WT 10°C): 220



PRODUCT SERIES: IM CUBE ITEM NUMBER: M119-D002 COUNTRY OF ORIGIN: UK

Hoshizaki IM-240APE-32 Cube model is a modular ice maker producing up to 220 kg of cube ice per 24 hours. This model is compatible with our storage bins.

Ice cube dimensions and weight - disclaimer: The drawing is for illustration purposes only. Cube size and weight may be differ due to local installation conditions.

- Ice making system with an automatic rinse cycle
- Each ice cycle is made with fresh water
- Closed water circuit for contamination protection
- Closed Cell System helps produce compact, hard and geometrically perfect ice
- Easy external access to control panel
- System comes with a magnetic DC water pump with variable speed and that has no direct coupling, which prevents any leakage
- UV-C sanitization function is retrofittable
- Cleanable air filter
- Stainless steel frame inside
- Easily removable water pan assembly

#### ICE TYPE: Extra large cubes - 32



#### **ACCESSORIES INCLUDED**

Scoop, installation kit, ice chute

#### OPTIONAL ACCESSORIES

4HC-H water filtration, UV-C sanitization kit

#### **CORRESPONDING WATER FILTERS**

4HC-H Twin Water Filter, 4HC Replacement Cartridge

#### **CORRESPONDING BIN(S)**

B-140SB, B-210SB, B-340SB

#### CORRESPONDING TOP KITS

TK-30 for B-140SB, B-210SB, B340SB (optional, not required), TK-8D for B-210SB, TK-8D + TK18D for B-340SB

WARRANTY PERIOD 3 Years on Parts & Labour based on country agreement EXTERIOR Stainless steel AISI 430, Galvanized steel (Rear)

Refrigerant: R290 / Refrigerant (kg): 0.147 / CO2 equivalent (kg): 0.441

#### **OPERATING CONDITIONS**

Ambient Temp.: 1-40°C, Water Supply Temp.: 5-35°C, Water Supply Pressure: 0.07-0.8MPa (0.7-8bar), Voltage Range: Rated Voltage ±6%

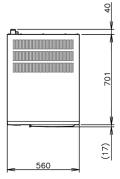
#### CERTIFICATIONS



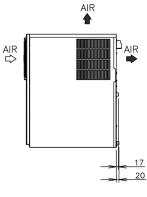


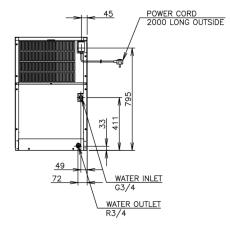


## IM-240APE-32









#### **TECHNICAL SPECIFICATIONS**

• • •	Production Capacity (kg/24h) approx. (AT 10°C, WT 10°C)	(kg/24h) approx.	(kg/24h) approx.	,	Electrical Circuit Breaker Protection (A)	Consumption (kW)	Water Consumption (m3/24h) approx. (AT 10°C WT 10°C)	32°C, WT 21°C)
Air Cooled	220	200	160	1/220 - 240V/50Hz	5	0.87	0.6	2.51

#### SHIPPING SPECIFICATIONS

Dimensions W x D x H (mm)	Net Weight (kg)	Dimensions, Packed, W x D x H (mm)	Gross Weight, Packed (kg)	Volume Packed (m3)
560 x 700 x 880	70	665 x 820 x 1054	81	0.575

Disclaimer: Every effort has been made to ensure that the information contained in this spec sheet is accurate at the time of publishing. Hoshizaki Europe BV assumes no responsibility or liability for typographical errors or omissions or for any misinterpretation of the information within the publication and reserves the right to change without notice.





Pricing on any accessories shown can be found by keying the part number into the search box on our website. The specifications listed in this brochure are subject to change by the manufacturer and therefore cannot be guaranteed to be correct. If there are aspects of the specification that must be guaranteed, please provide these to our sales team so that details can be confirmed.

# www.wolflabs.co.uk

Tel : 01759 301142 Fax : 01759 301143 sales@wolflabs.co.uk

Please contact us if this literature doesn't answer all your questions.